

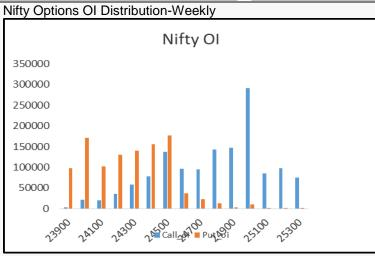
Daily Derivative Report

19TH Aug 2024

Nifty Futures View					
Nifty Futures	24585.5				
Nifty Futures OI	13171300				
Change in OI	-2,70,650				
Premium / Discount	44.35				
Inference	Short_Covering				

Volatility					
India VIX Index	14.4				
Nifty ATM Call IV	11.27				
Nifty ATM Put IV	14.96				
PCR NIFTY	1.19				
PCR BANKNIFTY	1.05				

BankNifty Futures View					
BankNifty Futures	50624.4				
BankNifty Futures OI	3604410				
Change in OI	-3,73,530				
Premium / Discount	107.50				
Inference	Short_Covering				



HIGHLIGHTS:

Nifty Futures closed at 24585 yesterday on a positive note, with a price gain of 1.70% and 2.01% decrease in the open interest, indicating a Short Covering.

It closed at a premium of 44 points compared to its previous day's premium of 31 points.

Bank Nifty closed at 50625 yesterday on a positive note with price gain of 1.34% & 9.39% decrease in open interest indicating Short Covering. It closed at a premium of 108 points compared to its previous day's increase of 228 points.

In Yesterday's Trading Session FII's

Bought Index Futures to the tune of 2323 Cr, Sold Index Option worth 10019 Cr, Bought Stock Futures to the tune of 8462 Cr,

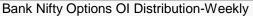
Sold Stock Options to the tune of 869 Cr,

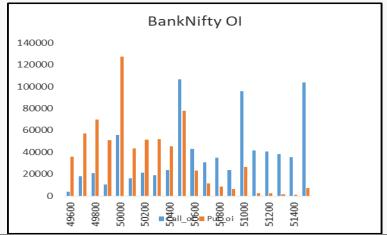
Net Sold in the derivative segment to the tune of 102.58 Cr. In Cash Segment

In Cash Segment

FII Bought 766.52 Cr & DII Bought 2606.18 Cr.

The India VIX index is at 14.44 vs 15.44, ATM CE IV 11.27 & PE IV 14.96





SECURITIES IN BAN PERIOD: AARTIIND, ABFRL, BANDHANBNK, BIOCON, CHAMBLFERT, GNFC, GRANULES, INDIACEM, INDIAMART, LICHSGFIN, MANAPPURAM, NMDC, PEL, PNB, RBLBANK, SAIL, SUNTV Index options PCR is at 1.05 v/s 0.82 to its previous day closing.

Nifty Put options OI distribution shows that 24000 has the highest OI concentration followed by 24500 and 24400 which may act as support for current expiry.

Nifty Call options OI shows that 25000 has the highest OI followed by 24500 which may act as resistance for current expiry.

BankNifty Put options OI distribution shows that 50000 has the highest OI concentration followed 50500 which may act as support for the current expiry.

BankNifty Call strike 51000 followed by 50500 witnessed significant OI concentration and may act as resistance for the current expiry.

Stock Futures - Long Build

Symbol	Open Interest	% Chg	Future Price	% Chg
BALRAMCHIN	8926400	9.89%	523.95	4.33%
MPHASIS	4575725	6.76%	2914.95	6.80%
ASHOKLEY	59250000	5.97%	255.95	3.54%
TCS	13952225	5.63%	4428.9	3.04%

Stock Futures - Short Build Up

Symbol	Open Interest	% Chg	Future Price	% Chg
MFSL	4959200	9.60%	1011.9	-2.79%
IPCALAB	2623400	5.88%	1342.05	-0.94%
DRREDDY	2616625	4.42%	6816.05	-0.11%
VOLTAS	10389000	3.15%	1534.75	-1.35%



Nifty 50 Open Interest (OI) Dashboard - Support / Resistance

HIGHES	ST OPEN INTER	REST IN NIFT	Y 50 – STC	OCKS CE & P	<u>E</u>
NIFTY 50	CE STRIKE	CE OI	CMP	PE Strike	PE OI
ADANIENT	3200	2556900	3041.2	3000	1375200
ADANIPORTS	1600	3506400	1462.65	1500	2067600
APOLLOHOSP	7000	223750	6515.6	6500	136500
ASIANPAINT	3200	886000	3033.75	3000	642400
AXISBANK	1200	6106875	1156.95	1100	1386250
BAJAJ-AUTO	10000	143100	9753.1	9000	67425
BAJAJFINSV	1600	990500	1531.75	1500	397000
BAJFINANCE	7000	739375	6474.1	6500	519875
BHARTIARTL	1500	3959125	1475.95	1420	1475350
BPCL	349.5	6589800	325.4	319.5	2464200
BRITANNIA	6000	284800	5664.2	5400	68000
CIPLA	1600	1379950	1569.65	1500	607750
COALINDIA	550	7578900	500.85	500	4531800
DIVISLAB	5000	484000	4667.25	4700	150800
DRREDDY	7000	229125	6823.35	6500	234875
EICHERMOT	5000	326375	4743.6	4600	229600
GRASIM	2700	872750	2517.85	2800	250250
HCLTECH	1640	1611400	1625.45	1600	677600
HDFCBANK	1700	12348050	1613.7	1600	3809850
HDFCLIFE	720	2943600	688.75	600	620400
HEROMOTOCO	5300	1048800	5081.4	5000	388950
HINDALCO	650	3819200	622.1	600	2912000
HINDUNILVR	2800	1914300	2731.1	2700	489900
ICICIBANK	1220	5000100	1165.7	1150	1883700
INDUSINDBK	1400	1850000	1342.8	1300	1132500

HIGHE	ST OPEN INTE	REST IN NIF	TY 50 - STC	CKS CE & P	<u>E</u>
NIFTY 50	CE STRIKE	CE OI	CMP	PE Strike	PE OI
INFY	1900	2842000	1824.65	1800	1950400
ITC	500	11673600	492.6	500	4340800
JSWSTEEL	960	1622025	891.85	900	585900
KOTAKBANK	1800	3080000	1752.6	1800	710400
LT	3800	1402500	3557.95	3500	534450
LTIM	5700	188550	5436.6	5200	96300
M&M	3000	1755250	2747.1	2700	533050
MARUTI	13000	679300	12194.9	12000	266600
NESTLEIND	2600	425000	2477.4	2400	187200
NTPC	430	10116000	397.45	400	3264000
ONGC	350	19569550	326.75	300	5185950
POWERGRID	365	6955200	332	330	2635200
RELIANCE	3000	6701250	2920.3	3000	2171500
SBILIFE	1800	583125	1697.15	1700	176625
SBIN	900	13600500	805.85	800	5910000
SUNPHARMA	1780	3177300	1740.25	1700	1304450
TATACONSUM	1200	1368456	1171.8	1214.9	478344
TATAMOTORS	1200	9372000	1057.25	1000	2966700
TATASTEEL	170	40810000	146.28	150	14151500
TCS	4400	745325	4298.15	4200	790825
TECHM	1600	826200	1524.9	1560	486000
TITAN	3500	959525	3405.4	3300	430325
ULTRACEMCO	12000	195400	11038.4	11000	117400
UPL	600	2913300	543.3	550	920400
WIPRO	600	4779000	497.15	500	4444500

Participant wise Change in Open Interest for Today.

	PARTICIPANT WISE OPEN INTEREST									
FII	TODAY	PREV DAY	NET	Net 1 Day Ago	DII	TODAY	PREV DAY	NET	Net 1 Day Ago	
INDEX FUT	34806	-9311	-3257	-38063	INDEX FUT	518	-782	-84219	-84737	
INDEX CALL	17253	3601	449305	432052	INDEX CALL	0	0	2078	2078	
INDEX PUT	-115588	-12691	732187	847775	INDEX PUT	0	-21224	383197	383197	
STK FUT	110803	-18682	606828	496025	STK FUT	-22961	11334	-2934531	-2911570	
CLIENTS	TODAY	PREV DAY	NET	Net 1 Day Ago	PRO	TODAY	PREV DAY	NET	Net 1 Day Ago	
INDEX FUT	-31100	2418	44696	75796	INDEX FUT	-4224	7675	42780	47004	
INDEX CALL	-383194	-440412	-1058986	-675792	INDEX CALL	365941	436811	607603	241662	
INDEX PUT	409530	-68830	-957357	-1366887	INDEX PUT	-293942	102745	-158027	135915	
STK FUT	-27905	-3140	1937295	1965200	STK FUT	-59937	10488	390408	450345	



Disclaimer & Disclosures:

Axis Securities Limited is a subsidiary company of Axis Bank Ltd. Axis Bank Ltd. is a listed public company and one of India's largest private sector bank and has its various subsidiaries engaged in businesses of Asset management, NBFC, Merchant Banking, Trusteeship, Venture Capital, Stock Broking, the details in respect of which are available on www.axisbank.com.

Axis Securities Limited, is registered as a

- Stock Broker, Depository Participant, Portfolio Manager, Investment Adviser and Research Analyst with Securities and Exchange Board of India
- Corporate Agent with Insurance Regulatory and Development Authority of India
- · Point of Presence with Pension Fund Regulatory and Development Authority
- Distributor for Mutual Funds with AMFI

Registration Details:

SEBI Single Reg. No.- NSE, BSE,MSEI, MCX & NCDEX – INZ000161633 | SEBI Depository Participant Reg. No. IN-DP-403-2019 | Portfolio Manager Reg. No. INP000000654 | Investment Advisor Reg No. INA000000615 | SEBI-Research Analyst Reg. No. INH000000297 | IRDA Corporate Agent (Composite) Reg. No. CA0073 | PFRDA – POP Reg. No. POP387122023 | Mutual Fund Distributor ARN-64610.

Compliance Officer Details: Name - Mr. Jatin Sanghani, Tel No. - 022-68555574, Email id - compliance.officer@axisdirect.in.

Registered Office Address - Axis House, 8th Floor, Wadia International Centre, P.B. Marg, Worli, Mumbai-400025.

Corporate Office Address – Axis Securities Limited, Unit No.002 A, Ground Floor, Agastya Corporate Park- Piramal Realty, Near Phoenix Market City Mall, Kurla (W), Mumbai – 400070

Administrative office address: Aurum Q Parć, Q2 Building, Unit No. 1001, 10th Floor, Level – 6, Plot No. 4/1 TTC, Thane – Belapur Road, Ghansoli, Navi Mumbai, Pin Code – 400710.

In case of any grievances please call us at 022-40508080 or write to us helpdesk@axisdirect.in.

We hereby declare that our activities were neither suspended nor we have defaulted with any stock exchange authority with whom we are registered in last five years. However, SEBI, Exchanges, Clearing Corporations and Depositories etc. have conducted the routine inspection and based on their observations have issued advise/warning/show cause notices/deficiency letters/ or levied penalty or imposed charges for certain deviations observed in inspections or in normal course of business, as a Stock Broker / Depository Participant/Portfolio Manager. We have not been debarred from doing business by any Stock Exchange / SEBI or any other authorities; nor has our certificate of registration been cancelled by SEBI at any point of time.

Investments in securities market are subject to market risks. Read all the related documents carefully before investing.

By referring to any particular sector, Axis Securities does not provide any promise or assurance of favourable view for a particular industry or sector or business group in any manner.

Registration granted by SEBI, membership of BASL (in case of IAs) and certification from NISM in no way guarantee performance of the intermediary or provide any assurance of returns to investors. None of the research recommendations promise or guarantee any assured, minimum or risk-free return to the investors. Our research should not be considered as an advertisement or advice, professional or otherwise. This research report and its respective content by Axis Securities made available on this page or otherwise do not constitute an offer to sell or purchase or subscribe for any securities or solicitation of any investments or investment services for the residents of Canada and / or USA or any jurisdiction where such an offer or solicitation would be illegal.

Subject company(ies) may have been client during twelve months preceding the date of distribution of the research report. Derivatives are a sophisticated investment device. The investor is requested to take into consideration all the risk factors before actually trading in derivative contracts.

Past performance should not be taken as an indication or guarantee of future performance, and no representation or warranty, express or implied, is made regarding future performance. Information, opinions and estimates contained in this report reflect a judgment of its original date of publication by ASL and are subject to change without notice. The price, value of and income from any of the securities or financial instruments mentioned in this report can fall as well as rise. The value of securities and financial instruments is subject to exchange rate fluctuation that may have a positive or adverse effect on the price or income of such securities or financial instruments.

The information and opinions in this report have been prepared by Axis Securities and are subject to change without any notice. The report and information contained herein is strictly confidential and meant solely for the selected recipient and may not be altered in any way, transmitted to, copied or distributed, in part or in whole, to any other person or to the media or reproduced in any form, without prior written consent of Axis Securities. The report must not be used as a singular basis of any investment decision. The views herein are of a general nature and do not consider the risk appetite, investment objective or the particular circumstances of an individual investor. The investor is requested to take into consideration all the risk factors including their financial condition, suitability to risk return profile and the like and take professional advice before investing.

While we would endeavor to update the information herein on a reasonable basis, Axis Securities is under no obligation to update or keep the information current. Also, there may be regulatory, compliance or other reasons that may prevent Axis Securities from doing so. Non-rated securities indicate that rating on a particular security has been suspended temporarily and such suspension is in compliance with applicable regulations and/or Axis Securities policies, in circumstances where Axis Securities might be acting in an advisory capacity to this company, or in certain other circumstances.



Disclaimer & Disclosures:

This report is based on information obtained in good faith from public sources and sources believed to be reliable, but no independent verification has been made nor is its accuracy or completeness guaranteed. This report and information herein is solely for informational purpose and shall not be used or considered as an offer document or solicitation of offer to buy or sell or subscribe for securities or other financial instruments. Though disseminated to all the customers simultaneously, not all customers may receive this report at the same time. Axis Securities will not treat recipients as customers by virtue of their receiving this report. Nothing in this report constitutes investment, legal, accounting and tax advice or a representation that any investment or strategy is suitable or appropriate to your specific circumstances. The securities discussed and opinions expressed in this report may not be suitable for all investors, who must make their own investment decisions, based on their own investment objectives, financial positions and needs of specific recipient. This may not be taken in substitution for the exercise of independent judgment by any recipient. The recipient should independently evaluate the investment risks. The value and return on investment may vary because of changes in interest rates, foreign exchange rates or any other reason. Axis Securities accepts no liabilities whatsoever for any loss or damage of any kind arising out of the use of this report. Past performance is not necessarily a guide to future performance. Investors are advised to see Risk Disclosure Document to understand the risks associated before investing in the securities markets. Actual results may differ materially from those set forth in projections. Forward-looking statements are not predictions and may be subject to change without notice. Axis Securities or its associates might have managed or co-managed public offering of securities for the subject company or might have been mandated by the subject company for any other assignment in the past twelve months. Axis Securities or its associates might have received any compensation from the companies mentioned in the report during the period preceding twelve months from the date of this report for services in respect of managing or co-managing public offerings, corporate finance, investment banking or merchant banking, brokerage services or other advisory service in a merger or specific transaction. Axis Securities or its associates might have received any compensation for products or services other than investment banking or merchant banking or brokerage services from the companies mentioned in the report in the past twelve months. Axis Securities encourages independence in research report preparation and strives to minimize conflict in preparation of research report. Axis Securities or its associates or its analysts did not receive any compensation or other benefits from the companies mentioned in the report or third party in connection with preparation of the research report. Accordingly, neither Axis Securities nor Research Analysts and / or their relatives have any material conflict of interest at the time of publication of this report. Please note that Axis Securities has a proprietary trading desk. This desk maintains an arm's length distance with the Research team and all its activities are segregated from Research activities. The proprietary desk operates independently, potentially leading to investment decisions that may deviate from research views.

Compensation of our Research Analysts is not based on any specific merchant banking, investment banking or brokerage service transactions.

Research Analyst may have served as an officer, director or employee of subject company(ies). Axis Securities or Research Analysts or their relatives do not own 1% or more of the equity securities of the Company mentioned in the report as of the last day of the month preceding the publication of the research report. Since associates of Axis Securities and Axis Securities as an entity are engaged in various financial service businesses, they might have financial interests or actual/beneficial ownership of one percent or more or other material conflict of interest in various companies including the subject company/companies mentioned in this report. Axis Securities may have issued other reports that are inconsistent with and reach different conclusion from the information presented in this report. Certain transactions including those involving futures, options and other derivatives as well as non-investment grade securities - involve substantial risk and are not suitable for all investors. Reports based on technical analysis centres on studying charts of a stock's price movement and trading volume, as opposed to focusing on a company's fundamentals and as such, may not match with a report on a company's fundamentals.

We and our affiliates/associates, officers, directors, and employees, Research Analyst(including relatives) worldwide may: (a) from time to time, have long or short positions in, and buy or sell the securities thereof, of company (ies) mentioned herein or (b) be engaged in any other transaction involving such securities and earn brokerage or other compensation or act as a market maker in the financial instruments of the subject company/company (ies) discussed herein or act as advisor or lender / borrower to such company (ies) or have other potential/material conflict of interest with respect to any recommendation and related information and opinions at the time of publication of Research Report or at the time of public appearance. Axis Securities may have proprietary long/short position in the above mentioned scrip(s) and therefore may be considered as interested. This should not be construed as invitation or solicitation to do business with Axis Securities. Axis Securities is also a Portfolio Manager. Portfolio Management Team (PMS) takes its investment decisions independent of the PCG research and accordingly PMS may have positions contrary to the PCG research recommendation.

List of Research Analyst

Sr. No	Name	Designation	E-mail
1	Rajesh Palviya	SVP Research (Head Technical & Derivatives)	rajesh.palviya@axissecurities.in
2	Hemang Gor	Derivative Analyst	hemang.gor@axissecurities.in
3	Rahil Vora	Derivative Analyst	rahil.vora@axissecurities.in



